Biology 113 Closed Book Take-Home Final Exam

There is no time limit on this test, though I have tried to design one that you should be able to complete within 3 hours. There are 7 pages in this final exam, including this cover sheet. You are not allowed to look at someone else's test, nor use your notes, old tests, the internet, any books, nor are you allowed to discuss the test with anyone until all exams are turned in by 5pm Thursday Dec. 13. HARD COPY of your EXAM IS DUE NO LATER THAN 5pm THURSDAY DECEMBER 13th. If you turn in your exam late, then you lose a letter grade for each day you are late. The answers to the questions must be typed directly under the questions unless the question specifically says to write the answer in different place. If you do not write your answers in the appropriate location, I may not find them.

I have provided you with a "Data Gallery" in the form of figures and tables. To choose a figure in support of your answer, state Figure #x and do NOT move the image on your test. Do not assume how many of the data images you will use, or not use. Simply choosing the data is not sufficient support for your answer, however. You must explain the significance of the data and how they support your answer. I have given you word limits so be concise.

-3 pts if you do not follow this direction.

Please do not write or type your name on any page other than this cover page.

Staple all your pages together when finished with the exam. Do not print test pages without answers. I only want to see your answers. You can type your answers right under each question.

Name (please type here):	
Read the pledge and sign if you can do so with ho	onor:

On my honor I have neither given nor received unauthorized information regarding this work, I have followed and will continue to observe all regulations regarding it, and I am unaware of any violation of the Honor Code by others.

How long did this exam take you to complete?

Lab Questions

10 pts.

minimum number of bases you would have to change to get both experimental sequences to

Far: Not relevant for S2020

Lecture Questions:

10 pts.

- 2) Weight, weight, don't tell me.
- a) Propose an explanation for why obesity often generates many other health complications. Support your answer with two data figures. Maximum of 40 words in total.
 - 1. leptin receptor is transcribed in many tissues #41 (old database format, not used in S2020)
 - 2. high leptin produces high BP #26
- b) Analyze one experimental human data from the gallery to explain how the lipostat works. Tell me which figure you chose. Maximum of 40 words.

15 pts.

- 3) Don't hold your breath if you want to get full credit for this question.
- a) Incorporate data from two gallery images to explain why hemoglobin is an ideal delivery protein to supply oxygen where it is needed most. Maximum of 30 words for each figure.
 - 1. It has hybrid affinity for oxygen #11
 - 2. It releases more O₂ with lower pH due to high CO₂ production (and thus O₂ consumption via electron transport chain) #46
- b) What molecular movement produces hemoglobin's emergent property? Support your answer with an image from the data gallery. Maximum of 40 words.

The change from domed in #1 left to flattened in #1 right

15 pts.

- 4) Don't anthropomorphize molecules, they hate that.
- a) Summarize the emergent property of the lambda switch shown in data gallery #29 and how this property permits phage to choose a particular lifestyle. Maximum of 40 words.

Dr. Campbell's Bio113 Exam #4 – Fall 2018

Cooperativity of CI dimers causes a quick switch from the default lytic to the more benign lysogenic.

b) Use figures #27 and #35 to explain the consequence when a genetic circuit is long or short. Maximum of 30 words for each figure.

#27:

#35: Not relevant for \$2020

10 pts.

- 5) One for all, and all for one!
- a) Use the data to show how the methods in figure #34 detected two different cellular components that affect bioluminescence production. Maximum of 40 words. Enzyme luciferase and substrate
- b) What mechanism allows slime mold cells to migrate towards a common meeting area? Support your answer with data. Maximum of 40 words.

Not relevant for S2020

10 pts.

- 6) What doesn't kill you makes you stronger.
- a) What is the function of MHC I in a normal immune response (that does not involve transplants)? Support your answer with two data figures. Maximum of 30 words for each figure.
 - 1. ID self #22
 - 2. present viral proteins to T cells #14
- b) Differentiate the function of MHC IG from MHC I. Support your answer with data. Maximum of 40 words.
- MHC IG neutralizes the mother's immune response against a non-self embryo #17 #8 #19 MHC I presents peptides from proteins made in that cell's cytoplasm #28

10 pts.

- 1) Remember, my gray hair is dyed to give the illusion of wisdom and intelligence
- a) Apply the data in figures #9 and #16 to support the disposable soma theory. Maximum of 40 words in total.
- b) Propose a mechanism that explains how an animal's physiological response to stress has an impact on longevity. Support your answer with data. Maximum of 40 words.

Not relevant for S2020

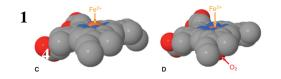
10 pts.

8) You are the summation of molecular events that began before you were conceived.

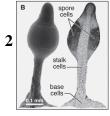
Dr. Campbell's Bio113 Exam #4 – Fall 2018

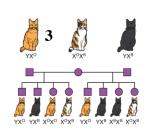
- a) Assemble three figures from the gallery to explain the current model of how X-linked gene dosage is addressed in women. Maximum of 30 words for each figure.
 - 1. #12 Xist silences X if more than 1 X per cell
 - 2. #3 one X is randomly silence in XX cells to bring gene dosage down to 1 allele
 - 3. #21 Tsix RNA neutralizes Xist RNA on the chromosome that will be Xa
- b) Why is *Sry* necessary but not sufficient for male sex determination? Support your answer with two figures from the gallery. Maximum of 30 words for each figure.
 - 1. #30 #25 an XX mouse given Sry+ converted to male (necessary)
 - 2. #31 many other genes are also necessary so Sry is not sufficient
- c) President Trump has considered registering the genitalia of every baby born in the US as either male or female (see https://www.nytimes.com/2018/10/21/us/politics/transgender-trump-administration-sex-definition.html). Explain in simple terms why this concept is not supported by science. Support your answer with two data figures. Maximum of 30 words for each figure.
 - 1. #48 there are intersex and hermaphrodite humans so sex is not binary
 - 2. #43 XX sex reversal male would not fit the genetic test he imagined


Dr. Campbell's Bio113 Exam #4 – Fall 2018



Data Gallery (3 pages)

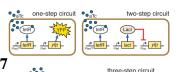


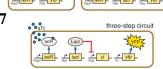





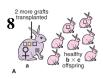
6











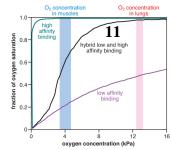


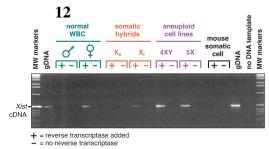
experimental	baby skin transplanted to:		rabbit E skin transplanted to:	
conditions	foster mother A	unrelated rabbit D	foster mother A	unrelated rabbit D
average days graft survived	4.0*	6.5	6.0*	7.0

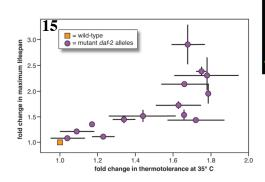
*indicates	p < 0.01;	experiment	replicated	5 times

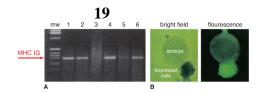
U						
trait	high mortality rate		low mortality rate		p values	
trait	# of flies	averages	# of flies	averages	p values	
female development (hours)	389	254	345	272	0.0041	
female dry weight (μg)	90	242	90	261	0.0156	
fecundity (average # offspring)	340	40.8	322	27.0	0.0035	
male development (hours)	389	260	334	276	0.0061	
male dry weight (μg)	388	197	332	217	0.0182	
O ₂ concentration O ₂ concentration in muscles in lungs						
high						

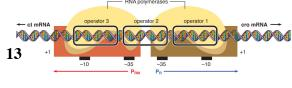
mber of animals	% rejected	average days to
	'	rejection ± stdev
16	0	n.a.
15	0	n.a.
15	0	n.a.
15	100	28 ± 3
10	100	14 ± 2
	15 15 15 10	15 0 15 0 15 100













	treatment	strain 1 cells	strain 2 cells
	negative control media	delayed	delayed
	strain 1 media	immediate	delayed
	strain 1 media, filtered	immediate	nt
18	strain 1 media, boiled	delayed	nt
	strain 2 media	delayed	immediate
	strain 2 media, filtered	nt	immediate
	strain 2 media hoiled	nt	immediate

20		wild-type	daf-2 mutant
	median life span (d)	16.3 +/- 1.3	41.0 +/- 2.0
mean brood size		313 +/- 42	8.5 +/- 8*
	average progeny (after 10 d)	0	6.6
	age (d) when last egg laid	11	50

median ille span (d)	10.5 +/- 1.5	41.0 +/- 2.0	
mean brood size	313 +/- 42	8.5 +/- 8*	
average progeny (after 10 d)	0	6.6	
age (d) when last egg laid	11	50	
*n < 0.005 ±/- standard error			

